
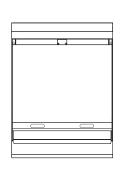



LKK OB Series Hotplate

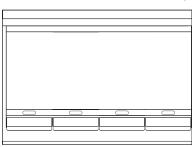
Installation Specification

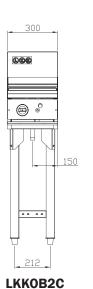


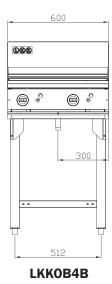


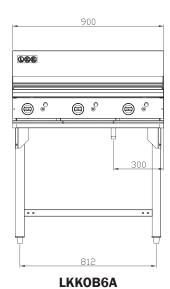


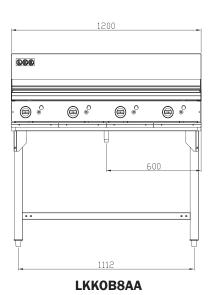












Technical Specifications:

The installation of appliances must comply with the installation & ventilation requirements of AS/NZS5601.1, Australian Standard, "Gas Installations" any local Authority regulation and the Manufacturer's installation instructions.

Warning: DO NOT install LKK OB Series Hotplate in marine environment such as on a boat or outdoors in sea breeze. Due to the salt in marine environment, it may cause unnessary rusting to the appliance.

Inlet Connections: Gas 3/4" (20mm)

Installation:

Gas point entry is 630mm from floor
A regulator is supplied with the unit for each burner.
Maxitrol, RV48 AGA#3088 (Natural Gas)
Maxitrol, RV48 AGA#3088 (L.P.G)

To be installed by a certified plumber.

GAS ENTRY 915

Commissioning:

Upon installation, the installer MUST comission the regulator to the required pressure as stated on dataplate. Failure to do so will result in under performance of appliance & void in warranty.

Trouble Shoot:

If any of the following problems persist, pilot not lighting, gas or water leak, please call LKK for more information.

A gas **certificate of compliance on completion** of all gas installation work on LKK Food Equipment may be required to be sited upon carrying out warranty work. Unlicensed gas work is illegal and will not be covered under warranty.

LKK reserves the right to report any illegal gas work.

LKK Food Equipment Ltd (NZ)

47 George St, Clyde, Sydney NSW 2142, Australia www.lkk.com.au sales@lkk.com.au